їїуата



23" 10 point touch monitor with edge-to-edge glass and IPS panel

With its Full HD (1920x1080) resolution and accurate Projective Capacitive 10 point touch technology, the ProLite T2336MSC delivers seamless and accurate touch response. The IPS panel technology guarantees high performance with exceptional colour reproduction and wide viewing angles, making it an excellent choice for a vast array of demanding interactive applications. The flexible stand can be positioned at several angles, creating a comfortable and ergonomic user experience.





Touch technology - Capacitive

This technology uses a sensor-grid of micro-fine wires integrated into the glass that covers the screen. Touch is detected because electrical characteristics of the sensor grid change when human finger is placed on the glass. Thanks to the glass overlay this technology is highly durable, and the touch function remains unaffected even if the glass is scratched. It offers perfect picture performance and will work with human finger (also latex gloved) and stylus-pen.

Scratch resistance

Scratch resistance is essential for touch solutions used in public places and schools. This is achieved thanks to a glass overlay covering the screen. It guarantees high durability of the touch function and even more importantly the touch function remains unaffected even if the glass is scratched.

DISPLAY CHARACTERISTICS

Design	Edge to edge glass
Diagonal	23", 58.4cm
Panel	IPS LED
Native resolution	1920 x 1080 (2.1 megapixel Full HD)
Aspect ratio	16:9
Panel brightness	250 cd/m ²
Brightness	215 cd/m ² with touch
Light transmittance	85%
Static contrast	1 000:1 with touch
Advanced contrast	5M:1
Response time (GTG)	5ms
Viewing zone	horizontal/vertical: 178°/178°, right/left: 89°/89°, up/down: 89°/89°
Colour support	16.7mln
Horizontal Sync	30 - 80kHz
Viewable area W x H	509.2 x 286.4mm, 20 x 11.3"
Pixel pitch	0.2652mm
Bezel colour and finish	black, matte

02 TOUCH

Touch technology	projective capacitive
Touch points	10 (HID, only with supported OS)
Touch method	stylus, finger, glove
Touch interface	USB
Supported operating systems	All iiyama monitors are Plug & Play and compatible with Windows and Linux. For details regarding the supported OS for the touch models, please refer to the driver instruction file available in the downloads section.
Palm rejection	yes

03 INTERFACES / CONNECTORS / CONTROLS

Analog signal input	VGA x1
Digital signal input	DVI x1 HDMI x1
Audio output	Speakers 2 x 2W
USB HUB	x4 (v.3.0)

04 FEATURES

OSD key lock

05 GENERAL

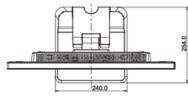
OSD languages	EN, DE, FR, ES, IT, PT, CN, RU, JP
Control buttons	Scroll up / Audio Adjust / Blue Light Reducer, Scroll down / ECO, Auto, Menu, Power
User controls	luminance (contrast, brightness, ECO, i-Style colour, ACR), image setup (clock, phase, H.position, V.position, aspect), colour temp., OSD setup (H.position, V. position, timeout, language), extra (reset, signal select, HDMI audio, OD, information), volume, auto adjust

yes

Convenience	Kensington-lock™ prepared
Blue light reducer	yes
Plug&Play	DDC2B
06 MECHANICAL	
Tilt angle	90° up; 5° down
VESA mounting	100 x 100mm
07 ACCESSORIES INCLUDED	
Cables	power, USB, HDMI
Guides	quick start guide, safety guide
_	
08 POWER MANAGEMENT	internal
Power supply unit	internal
Power supply unit Power supply	AC 100 - 240V, 50/60Hz
Power supply unit	
Power supply unit Power supply Power usage	AC 100 - 240V, 50/60Hz
Power supply unit Power supply Power usage O9 SUSTAINABILITY	AC 100 - 240V, 50/60Hz 16W typical, 0.5W stand by, 0.3W off mode
Power supply unit Power supply Power usage O9 SUSTAINABILITY Regulations Energy efficiency class (Regulation (EU)	AC 100 - 240V, 50/60Hz 16W typical, 0.5W stand by, 0.3W off mode CE, TÜV-Bauart, EAC, RoHS support, ErP, WEEE, cULus, REACH, UKCA
Power supply unit Power supply Power usage SUSTAINABILITY Regulations Energy efficiency class (Regulation (EU) 2017/1369)	AC 100 - 240V, 50/60Hz 16W typical, 0.5W stand by, 0.3W off mode CE, TÜV-Bauart, EAC, RoHS support, ErP, WEEE, cULus, REACH, UKCA E
Power supply unit Power supply Power usage O9 SUSTAINABILITY Regulations Energy efficiency class (Regulation (EU) 2017/1369) REACH SVHC	AC 100 - 240V, 50/60Hz 16W typical, 0.5W stand by, 0.3W off mode CE, TÜV-Bauart, EAC, RoHS support, ErP, WEEE, cULus, REACH, UKCA E


4948570121083

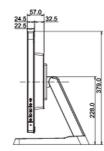
EAN code

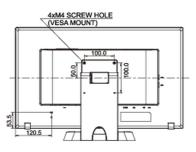


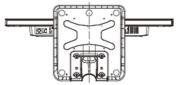


169.0









All trademarks and registered trademarks acknowledged. E & O E. Specification subject to change without notice. All LCD's comply with ISO-9241-307:2008 in connection with pixel defects.

© IIYAMA CORPORATION. ALL RIGHTS RESERVED